
YEMEN: COMMODITY TRACKER (as of 12 November 2018)

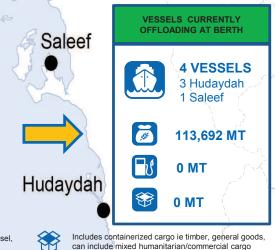


Yemen has historically been dependent on commercial imports of food, fuel and medicines. All ports must remain open to meet Yemen's import requirements. Hudaydah and Saleef are in geographic proximity to over 70 per cent of people in need of humanitarian assistance.

This tracker monitors commercial imports to Hudaydah and Saleef ports via the United Nations Verification and Inspection Mechanism (UNVIM) and prices of commodities. The map below illustrates the final stages vessels progress through before reaching the port of destination.







Impact of GoY Decree 75: As of 12 November four vessels carrying 52,835 metric tons of fuel are being denied permission by EHOC, at the request of the GoY. This cargo is equivalent to 42 percent of the post blockade monthly average (Nov 17 to Oct 18). All four of these vessels have been inspected in Djibouti and issued UNVIM clearance certificates.









cooking gas, and coal etc





NR - MONTHLY NATIONAL REQUIREMENTS





Includes grains, flour, sugar and other edible goods

POST-BLOCKADE AVG AB Nov 2017 - Sept 2018

335,185 MT

350,000 MT

279,003 MT



156,235 MT

126,467 MT

CLEARANCE REQUEST AVERAGES

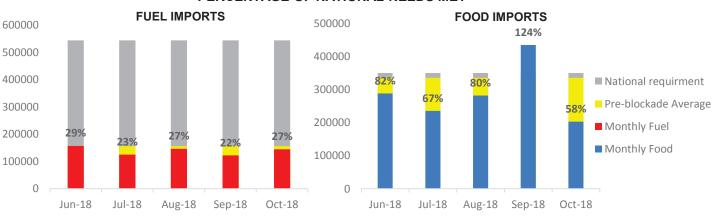
PRE-BLOCKADE 40

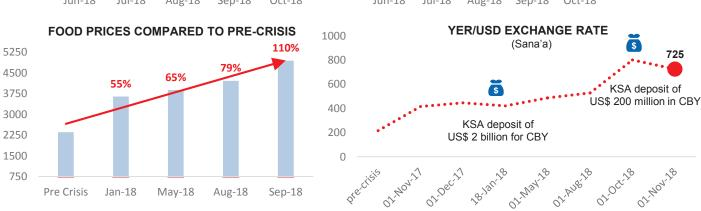
POST-BLOCKADE 26 **DECLINE**

PERCENTAGE OF NATIONAL REQUIREMENTS PRE-BLOCKADE VS POST-BLOCKADE

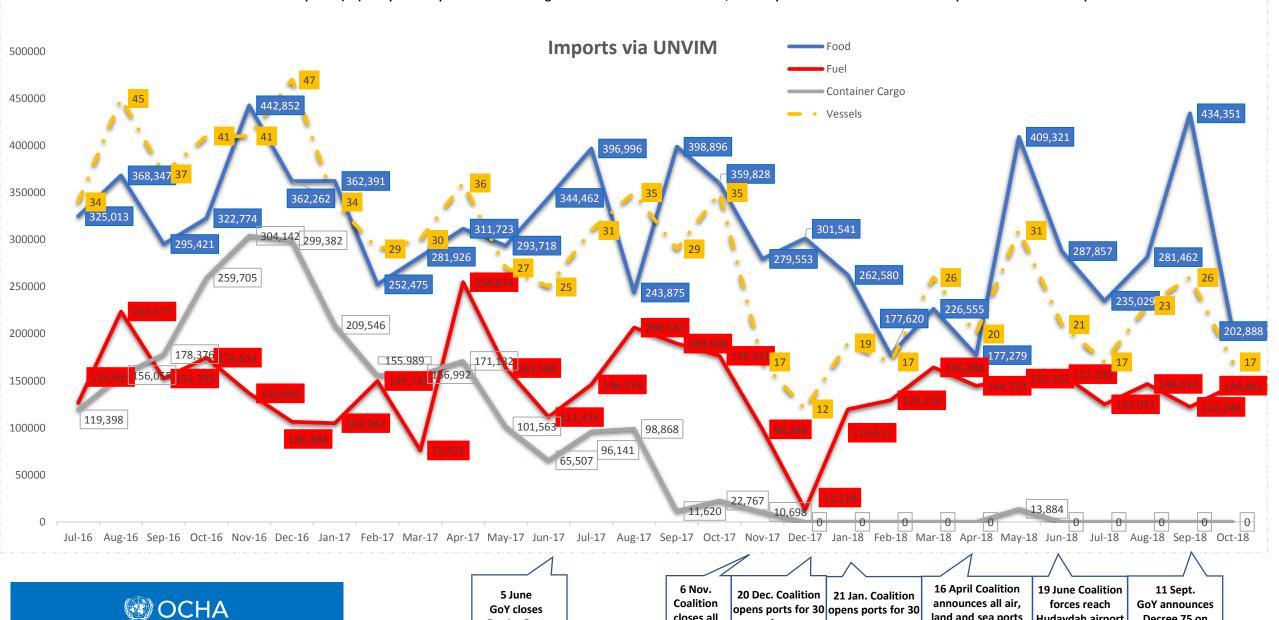
FOOD BB 96% NR FUEL AB 23% **BB 29% AB 78%**

PERCENTAGE OF NATIONAL NEEDS MET





One year since the Nov. 2017 blockade food and fuel imports have declined and only one containerized shipped was permitted to offload at Hudaydah. Since Nov. 2017, food imports are meeting 78% of estimated national food requirements, on average each month, an a decline of 2% from Sept. and 18% below the pre-blockade average. Fuel imports are meeting less than one-quarter of estimated national fuel requirements, with no change to the average since Sept., but still 6% below the pre-blockade period. Since the blockade, on average 20 vessels are berthing and discharging at Hudaydah and Saleef, a 41% reduction from the pre-blockade the average of 35 vessels. There is a 35% decline in vessel clearance requests (26) compared to pre-blockade average of 40 vessels. In October 2018, food imports declined 53% while fuel imports rose 19% from September levels.



closes all

ports

days

days

Ras Isa Port

land and sea ports

are open

Hudaydah airport

Decree 75 on

imports