Yemen WASH Cluster Assessment

Washhah District, Hajjah Governorate, Yemen

Yemen is facing one of the world's worst Water, Sanitation and Hygiene (WASH) crises, as deteriorating WASH infrastructure contributes to a cholera outbreak, and represents one of the underlying causes of malnutrition in the country.1

On behalf of the Yemen WASH Cluster, REACH coordinated a household-level assessment to provide an understanding of WASH needs, gaps, and priorities in 38 districts prioritized for famine and/or cholera interventions that also host a high concentration of Internally Displaced People (IDPs - 8% or more of the total district population).2,3

Findings are based on data collection conducted from 4 September to 28 November 2018. Following a two-stage random sampling approach, representative samples of host community and IDP populations were collected in randomly-selected locations in Washhah district, Hajjah governorate. Interviews were conducted with 97 host community and 112 IDP randomly selected households in the district. Findings are representative at district level with a 95% confidence level and a 10% margin of error.

This factsheet provides an overview of the key findings of this assessment, for both IDPs and host community households in Washhah district.⁴

Demographics

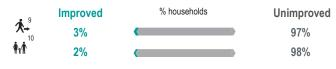
Total population in district⁵	91,183
Total IDP population in district ⁶	26,562
Average household (HH) size	18
Proportion of households headed by men	96%
Proportion of households hosting IDPs or extended family	48%
Average number of children under 5 per HH	3.4
Average number of persons with disabilities per HH	1
Average number of pregnant and/or lactating women per HH	1
Average number of adults over 60 years old per HH	1.4

Health

Number of suspected cases of cholera from January to August 2018 ⁷	
Global Acute Malnutrition (GAM) for 2018 ⁸	

Water

Proportion of households reporting the use of an improved water source as main source for drinking:





Proportion of households reporting issues relating to taste, appearance, or smell of accessible water:

	No issue	% households	Issue reported
⊼ -	18%		82%
ŧ ŗ t	10%		90%

Proportion of households reporting treating their drinking water:

	Treat water	% households	Do not treat water
∱ -	32%		68%
∱ ₁∱	41%	<	59%

Number of litres of water (per person) collected last time water was accessed:

	Litres / person / day (average) ¹¹	% of households meeting Sphere standard ¹²
∱ -	38 L	82%
ŧ ŗţ	38 L	73%

Proportion of households reporting having met household water needs (i.e. for drinking, cooking and washing) in the 30 days prior to data collection:

	Met needs	% households	Did not meet needs
⅍ →	10%		90%
i ∧i	14%		86%

Proportion of households reporting taking over 30 minutes to collect water¹³:

	30 min or less	% households	More than 30 min
∱ →	7%		93%
ŧ ₊ i	7%	<	93%

¹ According to the Humanitarian Needs Overview (HNO) 2018, half of all malnutrition cases in the country were associated with WASH-related infections. ² International Organization for Migration (IOM), <u>Displacement Tracking Matrix (DTM) Report</u>, April/May 2018. ³ For the purpose of this assessment, IDP households also include households who have been displaced because of the conflict that started in 2015 but have now returned to their place of habitual residence as of the day of data collection (returnees) ⁴ Terms of Reference (ToR) for the Yemen WASH Cluster Assessment can be found <u>here</u>. Dataset can be found <u>here</u>. ⁵ Host commnity population statistics were obtained from the United Nations Office for the Coordination of Humanitarian Affairs (OCHA)'s Humanitarian Data Exchange 2018 Population Projections. ⁶ IDP population statistics were obtained from the United Nations Office for the Coordination of May 2018 'Yemen WASH Cluster, <u>District Cholera Situation Report</u>, 16 September 2018. ⁶ Combined GAM prevalence, ⁶ children 6-59 months with Mid-Upper Arm Circumference (MUAC) 125mm or less and/or Weight-for-Height WFH Z-score -2 or less, Yemen Nutrition Cluster, <u>NC caseload and targets calculator 2018 mid year revision</u>, June 2018. ⁹ Internally Displaced Persons (IDPs) ¹⁰ Host community ¹¹ Average consumption per person was calculated by dividing total household water consumption by total household size ¹² Minimum 15 litres per person per day, <u>The Sphere Handbook 2018</u> ¹³ Go on foot to main water point, fetch water and return (at peak time). Excludes households reporting main water point is located at property.



For more information on this profile please contact: REACH, reach.yemen@reach-initiative.org

6,302

17%



November 2018

Yemen WASH Cluster Assessment

Washhah District, Hajjah Governorate, Yemen

Sanitation

Proportion of households reporting having access to latrines:




Proportion of households with access to latrines reporting sharing latrines with people other than HH members:

	Not sharing	% households	Sharing
∱ →	70%		30%
ŧ ₁ †	18%		82%

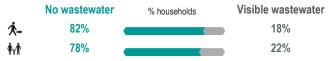
Proportion of households with access to latrines reporting having access to an improved latrine¹⁴:

	Improved	% households	Unimproved
∱ →	20%		80%
∱ ;∱	32%		68%

Most commonly reported methods of garbage disposal:

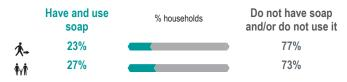


Proportion of households reporting presence of visible wastewater in the vicinity of their household¹⁵:



🈼 Hygiene

Proportion of households reporting having and using soap:



Main reported reasons for not having soap¹⁶:

	First most reported	Second most reported	Third most reported
× -	We cannot afford it (78%)	We ran out of soap (12%)	The market is too far (9%)
∱ ⊧∱	We cannot afford it (75%)	The market is too far (14%)	We ran out of soap (11%)

Proportion of households reporting washing their hands after at least two critical times¹⁷:



Top WASH items households reported needing, but were unable to afford $^{18}\!\!\!:$

	First most reported	Second most reported	Third most reported
À-	Jerry can / bucket, disposable diapers (99%)	Sanitary pads, washing powder (98%)	Bar of soap, shampoo (97%)
ŧĸħ	Bar of soap, jerry can / bucket, sanitary pads, washing powder (99%)	Disposable diapers, shampoo (98%)	Toothpaste, toothbrush (96%)

Overall, 29% of IDP households and 36% of host community households reported receiving assistance in the six months prior to data collection. Of those, most common types of WASH assistance received were:

	First most reported	Second most reported	Third most reported
* -	Basic/ consumable hygiene kits (22%)	Chlorine tablets (8%)	NA
Ŕĸħ	Basic/ consumable hygiene kits (29%)	Chlorine tablets (8%)	NA

¹⁴ Improved latrines include flush latrine to a tank/sewer system/pit and pit latrine-covered/with slab ¹⁵ Includes households reporting there is always, often (1-2 times per week) or sometimes (1-2 times per month) visible wastewater in the vicinity of their households in the 30 days prior to data collection. ¹⁶ Only includes households reporting not having soap. ¹⁷ Critical times include: before preparing food, after defecating, before eating, before feeding baby, after disposing of baby's faeces. ¹⁸ In some cases, more than one WASH item was reported by the same proportion of households in the district.



For more information on this profile please contact: REACH, reach.yemen@reach-initiative.org

REACH Informing more effective humanitarian action